CX18D



MINI EXCAVATORS



Engine 3TNV70
Engine power 11.3 kW - 15.4 HP
Operating weight with canopy 1830 kg
Operating weight with cab 1940 kg

1

SPECIFICATIONS

CX18D

ENGINE

Type	YANMAR 3TNV70 - STAGE 5
Max. Power (2.200 rpm) (kW / hp) 11.3 - 15.4
Displacement (cm³)	854
Number of cylinders (n°)	3
Cooling	Liquid
Consumption (I/h)	2.4
Alternator (V)	12 (40 A)
Battery V (Ah)	12 (65)

HYDRAULIC SYSTEM

_ variable flow
8 + 8 + 6.6
_ 16 + 16 + 13.1
220
_ 29.1 - 205 bar
_ 13,1 - 205 bar
16 - 220 bar

SLEWING & TRAVEL SPEED

Travelling speed	
(AUTO TWO SPEED) (km/h)	$_{}$ 1 st : 0 ÷ 2.2 / 2 nd : 0 ÷ 4.1
Slew speed (rpm)	10.5

CONTROLS

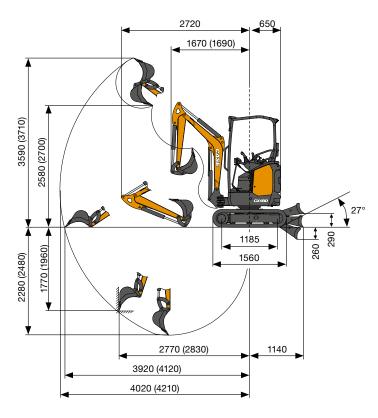
Boom, dipper stick,	
bucket and turret swing	2 pilot joysticks
Track movements	
(included counter rotation)	2 mechanical levers
Dozer blade	pilot lever
Auxiliary system AUX 1	
(single or double effect)	right pedal
Boom swing	left pedal

OPERATING WEIGHT

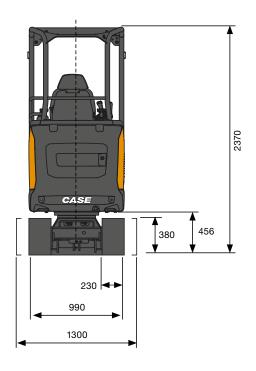
Weight with canopy* (kg)	1720
Weight with cab* (kg)	1830
Operating weight with canopy* ISO 6016 (kg)	1830
Operating weight with cabin* ISO 6016 (kg)	1940
*with rubber tracks	

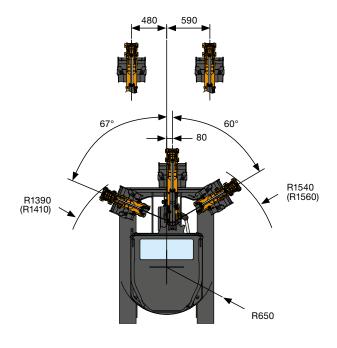
CIRCUIT AND COMPONENT CAPACITIES

Fuel tank (I)	_ 25
Hydraulic oil tank (I)	_ 20
Hydraulic circuit capacity (I)	_ 29
Cooling system capacity (I)	_4.5
Engine oil (I)	_2.4



PERFORMANCE DATA		Std. Arm 1150 mm	Opt. Arm 1350 mm
Max. digging depth	mm	2280	2480
Max. dumping height	mm	2580	2700
Bucket breaking force	daN	15	00
Arm breaking force ISO 6015	daN	98	50
Traction force	daN	17	00
Ground bearing pressure with rubber tracks and canopy (with cabin)	kg/cm ²	0.30	(0.31)
Max. slope		60%	- 30°





GENERAL DIMENSIONS		
Maximum width	mm	990 - 1300
Total height	mm	2370
Tracks width	mm	230
Rear rotation radius	mm	650
Digging arm length standard (optional)	mm	1150 (1350)
Rollers number (for each side)	n°	3

LIFTING CAPACITY

CX18D

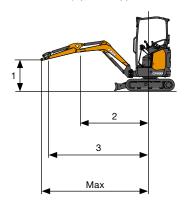
Opening arm from the rotation's center (m) Lifting capacity (kg) at 1.0 m height

LIFTING CAPACITY	2	3	Max
Frontal and lowered dozer blade	610*	420*	390*
Frontal and lifted dozer blade	420	230	180
Lateral, open undercarriage	420	230	180

^{*} Indicates the hydraulic load limit.

The lifting capacity is based on the ISO 10567 and it does not exceed more than the 75% of static tipping load or more than the 87% of the hydraulic lifting capacity of the machine.

Standard dipper stick L = 1.150 mm (Optional dipper stick L = 1.350 mm)



STANDARD EQUIPMENT

- + Tiltable Cab/Canopy (ROPS/TOPS FOPS Level 1)
- + Heating
- + Automatic Courtesy light
- + Electric plug on the roof for Rotating Beacon
- + Windshield washer
- + Rear-view mirrors (left, right)
- + Fabric seat with Mechanical suspension (cab)
- + Vynil seat with Mechanical suspension (canopy)
- + Standard arm

- Boom Lift cylinder and dozer blade cylinder protection
- + Standard counterweight
- + Pedal Swing control
- Electro-Hydraulic proportional 2-Piece-Boom control
- + 1st Auxiliary (AUX1) circuit with Pedal control
- + AUX1 circuit maximum flow mechanical setting
- + Mechanical diverter between Single effect and Double effect AUX1
- 2 speed travel with Automatic Shift Down (from 2nd to 1st gear if more traction is required) and Shift-up

- + Rubber tracks
- + Standard Dozer Blade
- + Extendable undercarriage
- + Operator manual
- Ignition key, which opens every machine lock
- + Standard LED working lights (boom)
- + Battery disconnect switch
- Variable Volume Pump
- + Standard Hydraulic oil and Lubricants

OPTIONAL EQUIPMENT

- DAB Radio, Bluetooth, USB, Memory card SD/SDHC, Aux-in (cab only)
- + Anti-Theft
- + Travel alarm
- + Long arm
- + Additional counterweight
- + 2nd Auxiliary (AUX2) circuit with Pedal control and flow diverter from boom swing
- + Grapple provision (AUX3 with flow diverter from bucket cylinder)
- + Direct Drainage to tank
- + Block valves on dozer blade cylinder
- + Object handling kit (block valves on boom and arm, lifting hook and load chart)
- + Extra LED working lights (cabfront and cab-rear)
- + Rotating beacon
- + Case Sitewatch
- + Bio Hydraulic oil and Lubricants
- + Hydraulic quick coupler provision (Single or Double Effect)
- + Mechanical and Hydraulic quick couplers
- + Buckets

CASE AFTERMARKET SOLUTIONS

- + Front Protection grid (Level 2)
- + Arm cylinder and bucket cylinder protection
- + Pattern change ISO-SAE
- + Vast variety of attachments
- + Full range of Mechanical and Hydraulic quick couplers
- + Full range of Buckets

CNH Industrial

Deutschland GmbH Case Baumaschinen Benzstr. 1-3 - D-74076 Heilbronn DEUTSCHLAND

CNH Industrial

Maquinaria Spain, S.A. Avenida Aragón 402 28022 Madrid - ESPAÑA

CNH Industrial France, S.A.

16-18 Rue des Rochettes 91150 Morigny-Champigny FRANCE

CNH Industrial Italia Spa

via Plava, 80 10135 Torino ITALIA

CASE Construction Equipment

Cranes Farm Rd Basildon - SS14 3AD UNITED KINGDOM

NOTE: Standard and optional fittings can vary according to the demands and specific regulations of each country. The illustrations may include optional rather than standard fittings - consult your Case dealer. Furthermore, CNH Industrial reserves the right to modify machine specifications without incurring any obligation relating to such changes.

Conforms to directive 2006/42/EC



The call is free from a land line. Check in advance with your Mobile Operator if you will be charged. Toll free number not available from all calling areas. Form No. 20239GB - MediaCross Firenze - 04/22